

CHARACTERIZATION OF COMPOSTED POULTRY MANURE WITH OR WITHOUT PLANT RESIDUES

Hussein Finjan Al-delfi¹ and Mohammed A. Abdulkareem²

¹Department of Dujaila Agriculture, Wasit Agriculture Directorate, Wasit province, Iraq. ²Department of Soil Science Water Resource, College of Agriculture, University of Basra, Iraq.

Abstract

The aim of the study was to investigate composting of poultry manure with or without plant residues as bulking agents. Four piles were carried out with different mixtures : poultry manure alone (p1), 66% poultry manure + 16.5% wheat straw + 16.5% conocarpus leaves (p2), 50% poultry manure + 25% wheat straw + 25% conocarpus leaves (p3) and 33% poultry manure + 33% wheat straw + 33% conocarpus leaves (p4). Composting process was monitored over 14 weeks for physicochemical characteristics: temperature, pH, salinity (EC), total organic carbon, total nitrogen and C/N ratio. Furthermore, field observations of color, odor and loss in weight were obtained at the end of composting. All of the studied parameters were influenced by poultry manure rather than bulking agents, however having same trends. All piles reached a thermophilic stage at 3 weeks of composting. Except pH value, the studied parameters followed the typical pattern during composting process. pH values significantly increased with increasing composting period. Salinity values were lower at the end of composting as compared with initial values, but the values still high than optimum range. At the end of composting process, the total organic carbon decreased, while the total nitrogen increased in contrast with initial values. Also, the initial C/N values were 14.43, 24.77, 26.56 and 31.06 then reached values of 9.38, 12.98, 17.97 and 20.81 at the end of composting process, for p1, p2, p3 and p4, respectively. In conclusion, increasing poultry manure content in the pile is important to improve the biodegradation and produce compost with high quality.

Key words: poultry manure, composting, thermophilic stage, compost stability, C/N ratio.

Introduction

Globally, the steady rise in food production leads to removals soil nutrients, thus, conventional solutions in particular mineral fertilization were proposed (Kasongo et al., 2013). This way, although effective in the short term remains unsuitable to the afford part of small farmers because of the relatively high cost (Haefele et al., 2013). In addition, the continuous use of this kind of fertilizer leads to environmental concerns (Lee et al., 2013). In this context, organic fertilization may be considered as an appropriate solution for sustainable crop production (Chang et al., 2014). Intensified livestock development in urban zone as poultry livestock offers large resource of organic matter to be recycled, which are likely to provide an interesting contribution to cultivated soils. About 70% of the nitrogen and phosphorus stored by poultry is returned through droppings (Chabelier et al., 2006). Also, poultry residues are increasingly preferred by farmers compared to other animal residues because of their high macro nutrients content (Duncan, 2005). Improper use and disposal of poultry litter may have detrimental effects on environment and human health, that resulting from NO_3^- leaching and emission of ozone depleting gases (Kelleher *et al.*, 2002).

Composting is a process which deals with the biological decomposition and stabilization of organic substrates which produces compost is dark, crumbly, soil-like materials with a high organic matter content that can be used as a plant fertilizer, soil amendment or growing medium component and other purposes. Compost affects soil properties in periods of structure and increases soil retention water (Islam *et al.*, 2017; Liu *et al.*, 2017). On the other hand, organic matter is preserved nutrient such as nitrogen from loss through volatilization and may result in improved crop production (Adekya and Agbede, 2016). Composting is the thermophilic breakdown of organic matter by microorganisms in the presence of oxygen for an extended period of time with presence microbial

decomposition produce in manure stabilization and maturation (Fornes *et al.*, 2012). Mathur *et al.*, (1993) pointed out that the compost stability and maturity are important factors affecting the successful use of composts in agriculture this is because the application of unstable composts can reduce plant growth rates and damage crops by consuming for oxygen or causing phytotoxicity in plants because insufficient biodegradation of organic matter (Keeling *et al.*, 1994). Hong *et al.*, (1999) reported that the composting produce CO_2 , H_2O , NH_3 and biological heat as the major products and final product at the end of the maturation process should be stable and can be applied to soil to improve its physical, chemical and biological properties.

In these days, there are a lots of plant and animal residues, including poultry manure in many countries throughout the world which daily produce huge amounts of manure, which must be managed under appropriate disposal practices to avoid a negative impact on the environment (Burton and Turner, 2003), In spite of, composting can not be considered a new technology to residues management, it is gaining interest as a suitable option for treatment of residues with economic and environmental profits (Larney and Hao, 2007).

To-date, a large number of studies have mainly focused on monitoring the influence of bulking agents on the composting process of poultry manure (Petric *et al.*, 2009). However, there are lack reports describing the effect of bulking agents on the physico-chemical characteristics of composting manures produced from poultry manure worldwide. So far, data about the factors affecting the composting of animal manures, including bulking agents, if there was, very limited in Iraq. Thus, considering the adverse effects food-producing animal manures can have on human and animal health, this study was conducted to monitor the physicochemical changes during composting of poultry manure with various bulking agents in order to get high quality stabilized product.

Materials and Methods

Compost materials

The experiment was conducted at Al-dujaila region of Wasit province, Iraq. Compost materials were poultry manure and two plant materials (wheat straw, *Triticum aestivm* L. and conocarpus leaves, *Conocarpus lancifolius* Engl.). Prior to composting, all materials were analyzed for physicochemical characteristics as shown in table 1.

Composting piles preparation

The composting was conducted for 14 weeks from Nov. 2017 to Feb. 2018 on an open site using four windrow

Table 1:	Physic	ochemic	cal chara	acteristics	of raw	materials.
----------	--------	---------	-----------	-------------	--------	------------

Parameter	Poultry	Wheat	Cono-	
rarameter	manure	straw	carpus	
Moisture (%)	42.0	10.90	37.30	
pH	7.90	6.60	6.94	
EC(dSm ⁻¹)	17.46	12.14	8.19	
Total organic carbon (g kg ⁻¹)	372.10	474.00	419.10	
Total organic matter (g kg ⁻¹)	641.50	817.17	722.52	
Total nitrogen(g kg ⁻¹)	25.40	6.80	18.42	
C/N ratio	14.64	69.70	22.75	

Each value is presented as a mean of three replicates.

piles made with 2m height and $1 \times 1m$ square base. Pile 1 (p1) contained only poultry manure. Pile 2 (p2) had 65% poultry manure + 16.5 % wheat straw +16.5 conocarpus leaves. Pile 3 (p3) had 50% poultry manure +25 % wheat straw +25% conocarpus leaves. Pile 4 (p4) had 33% poultry manure +33% wheat straw +33% conocarpus leaves. Compost materials were mixed at mentioned ration based on dry weights. Prior to mixing with poultry manure, the wheat straw and Conocarpus leaves were cutting mechanically to yield a 10-20 cm particle size. The piles were manually turned ones a week in order to homogenize the materials as well as to minimize to formation of anaerobic condition. The moisture content was initially adjusted to 60% ±5 and kept within this value along the composting period by addition of water.

Sampling and physicochemical analysis

Temperature of the piles was measured at day zero (initial) and after 1, 3, 8 and 14 weeks of composting using digital thermometer at the depths of 15, 100 and 150 cm from the top of the piles and the mean was obtained. Colour and odor were monitored once a week. The loss in weight of compost (expressed in %) was determined by the difference between pile volume at day zero and pile volume after 14 weeks of composting. Moisture content was evaluated for raw materials and at the end of composting from the weight loss after drying at 105°C for 24 hr.. Compost samples were collected using compost sampler in triplicate manner at the mentioned dates and analyzed for pH, salinity, total organic carbon, total nitrogen and C/N ratio. pH value was measured in 1:5 (compost : distilled water) suspension using pH meter (page et al., 1982). Salinity (Electrical conductivity, EC) was measured in 1:5 (compost : distilled water) extract using conductance meter (page et al., 1982). Total organic carbon was estimated from total organic matter content which evaluated by loss-on-ignition method at 558°C (Tiquia and Tam, 1998). Kjeldahl digestion method was followed to measure total nitrogen content (Bremner, 1970). C/N ratio was calculated from total organic carbon and total nitrogen. Table 2 showed the characteristic of piles at the end of composting.

Parameter	Pile1	Pile2	Pile3	Pile4
Moisture (%)	50.00	47.30	43.40	40.60
pH	6.87	6.73	7.14	7.45
EC(dSm ⁻¹)	17.18	16.63	16.42	13.45
Total organic carbon (g kg ⁻¹)	277.30	321.20	330.60	315.10
Total organic matter (g kg ⁻¹)	478.06	553.74	569.95	543.23
Total nitrogen(g kg ⁻¹)	29.60	22.20	18.40	16.10
C/N ratio	9.36	14.46	17.97	19.57

Table 2: Physicochemical characteristics of compost.

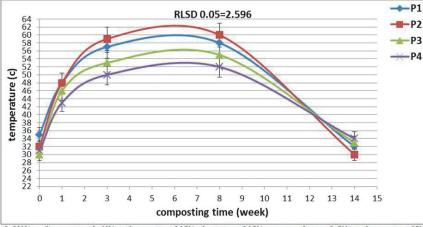
Each value is presented as a mean of three replicates.

Statistical Analysis

Analysis of variance (ANOVA) was used to evaluate the effect of main factors and their interactions of the parameters using GenStat procedure Library release pL18.2. The revised LSD was calculated at 5% level of significant F test.

Results and Discussion

From the field observations of composting process for the four piles, it was noticed that the color of the compost was yellow at the beginning of the process (< 3weeks), because of present of straw and green leaves which easily distinguish in the early stages of composting. After that the color was changed to dark brown, mainly due to presence of particulate and dissolved organic matter and the plant raw materials well mixed with poultry to give a fragile and soft paste easy to disintegrate by hand. As composting progress, the release of gaseous compounds (odour) has been found to be less for all piles. Schleamilch et al., (2005) reported that optimization of composting conditions has been suggested as a method of avoiding a large portion of odorous emissions produce from NH₂, CH₄, N₂O, H₂S and volatile organic compounds. In terms of the weight resulted from composting process, there are lost between 20-38% of the initial weight of raw material after 14 weeks of



p1: 100% poultry manure, p2: 66% poultry manure + 16.5% wheat straw + 16.5% conocarpus leaves, p3: 50% poultry manure + 25% + 25% conocarpus leaves, p4: 33% poultry manure + 33% + 33% conocarpus le

Fig. 1: Temperature variation during the composting process.

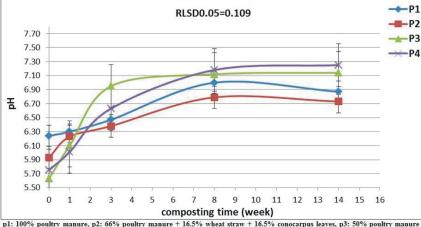
composting increasing poultry manure content in pile increased the loss portion in weight. Stanchev et al., (1990) stated that at the end of composting the total dry weight of compost reduces for about 20-30% due to loss in CO_2 , CH_4 and water vapor.

Temperature

Results in fig. 1, showed that temperature variation during composting period was as the same behaviors of all composting piles. Overall, temperature significantly increased until the 8 week then significantly decreased until the end of composting (14 weeks). That means the presence of the plant materials with poultry manure did not affect the reaching of thermophilic stage (3 weeks) and maturity stage (14 weeks). The average temperature after 3 weeks of composting was 55°C which not differ from the period of 8 weeks, which gave a rate of 56°C and then declined sharply after 8 weeks to reach 32°C. Similar result have been obtained by Silva and Bras, (2016) who achieved an increase in temperature up to 25 days of composting and reaching more than 45°C. Zhang et al., (2012) attributed the gradient of pile temperatures during composting process to the fact that the balance between mass and energy is not linear. If the thermophilic stage continues beyond three days, the compost will be devoid of weed seeds and pathogens and sanitation requirements could be achieved (Zhang and Sun, 2014). Rich and Bharti, (2015) pointed out the optimum temperature for composting is 40-65°C. In our study we observed that the temperature immediately increased from the first week reaching the higher values (56°C) at the eighth week of composting with nonsignificant deference for the third week period, indicating that all piles reached the thermophilic stage from the first week and continued until the third week. The decrease in the temperature at 14 weeks of composting was 43% in related to the temperature at 8 weeks, Indicating that

all piles started to inter the maturing stage after 8 weeks.

Piles 1 and 2 registered the highest temperatures at all composting periods except at 14 weeks. In contrast piles 3 and 4 registered the lowest temperatures. The temperature variation among piles could be attributed to the amount of poultry manure added, the highest the poultry manure, the highest temperature evolution. This means that poultry manure controls the biodegradation of pile materials because of it high content of N and other nutrients as well as low C/N ratio (Table 1). Kulikowska, (2016)

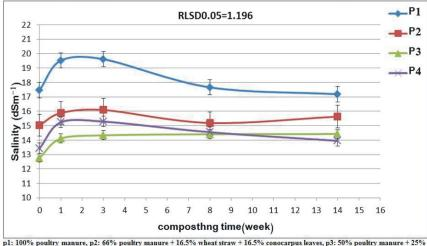


p1: 100% poultry manure, p2: 66% poultry manure + 16.5% wheat straw + 16.5% conocarpus leaves, p3: 50% poultry manure 25% wheat straw + 25% conocarpus leaves, p4: 33% poultry manure + 33% + 33% conocarpus leaves . Fig. 2: pH values during the composting process.

noted that composting is an exothermic process that depends on biodegradability of substrate and the initial temperature.

pН

The pH variation during composting is presented in fig. 2. All piles showed similar trend. In general, the pH values significantly increased with increasing composting time. This trend in pH variation did not follow the typical pattern : decline in the early stages of composting then elevation in the later stages (Turan, 2008). The accumulation of ammonia resulting from the decomposition of protein and the complete decomposition of organic acids resulting in elevation in pH levels (Hachicha et al., 2009 and Chen et al., 2016). At piles 1 and 2, the pH values of the initial and final compost were found to be in an acid range, while at pile 3 and 4, the pH values rise from acidic to slight alkaline range. These differences in pH value among piles may be attributed to the amount of poultry manure included in the pile. The high amount of poultry manure (piles 1 and 2) enhanced



p1: 100% poultry manure, p2: 66% poultry manure + 16.5% wheat straw + 16.5% conocarpus leaves, p3: 50% poultry manure + 25% wheat straw + 25% conocarpus leaves, p4: 33% poultry manure + 33% + 33% conocarpus leaves .

Fig. 3: Salinity values during the composting process.

microorganisms activity at thermophylic stage caused an increase in organic acids and CO_2 resulting in decreased pH values. Kelleher *et al.*, (2002) pointed that the poultry manure is rich in organic nitrogen in the form of uork acid and protein (60-80%). Nevertheless, the final pH values of the compost at all piles ranged 6.73-7.25 which were within the optimum range (5.5-8.0) as reported by Chen *et al.*, (2015) and (6-9) as reported by Silva and Bras, (2016).

Salinity

The initial salinity values express as electrical conductivity of piles ranged from 12.78 to 17.46 dSm⁻¹ significantly increased to values from 14.33 to 19.61 dSm⁻¹ after 3 weeks of composting, then significantly decreased to values from 11.95 to 14.18 dSm⁻¹ at the end of composting after 14 weeks (Fig. 3). The increasing in salinity levels probably resulted from the release of mineral salts and ammonium ions as a result of organic materials decomposition (Silva and Bras, 2016). The final drop in salinity values is attributed to the volatilization of ammonia and precipitation of salts during the rapid increase in the aerobic microorganisms (Huang et al., 2004). Pile 1 registered a highest salinity values ranged from 14.18 to 19.61 dSm⁻¹. In contrast, pile 3 registered the lowest salinity values ranged from 12.42 to 14.41 dSm⁻¹. This means that increasing the percentage of poultry manure in the pile will increase the salinity of the pile due to the initial salinity of the poultry manure (Table 1) and / or is due to the increase in the activity of the microorganisms leads to release of high amounts of ions. The results of Park, (2011) indicate that the increase of salinity at the end of composting is due to the high salinity of the raw materials.

> Although the salinity values at the end of composting were lower than salinity at the beginning of composting in all piles with a decrease percent of 19, 9, 3 and 11% for the piles 1, 2, 3 and 4, respectively, but there were higher than the limit value of 4 dSm⁻¹ adopted by Chowdhury et al., (2015) for the composting to be applied to soil. Epstein, (1997) also suggested that salinity levels in excess of 5 dSm⁻¹ lead to phytotoxicity. However, well mixing of compost of high salinity with soil or other materials with low salinity can be used for growing crops (Gao et al., 2010). Nevertheless, using the final compost of all piles in our

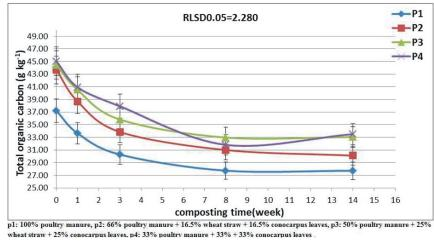
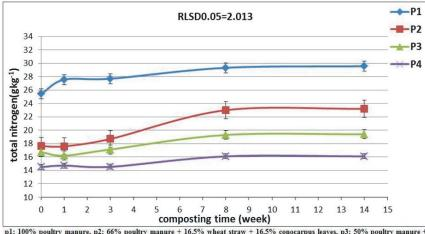


Fig. 4: Total organic carbon content during the composting process.

Total Organic Carbon

The total organic carbon content significantly decreased during the composting process from 37.21 to 27.73 g kg^{-1} for pile 1, from 43.67 to 30.12 g kg $^{-1}$ for pile 2, from 44.43 to 33.06 g kg⁻¹ for pile 3 and from 45.03 to 33.51 g kg⁻¹ for pile 4 (Fig. 4). Similar results have been obtained by Lazcano et al., (2008), who indicated that compounds with simple carbon decompose during the first stage of the composting process to supply the energy for microorganisms through the metabolism and production of CO₂, NH₂, H₂O, organic acids and heat. Bernal et al., (2009) indicates that carbon loses in form of CO₂ during organic matter degradation. Pile 1, with a high content of poultry manure, showed a lowest values of total organic carbon at all composting periods, while piles 3 and 4 showed a highest values of total organic carbon. These differences in total organic carbon is attributed to the initial content of plant residues (wheat straw and conocarpus leaves), with a high content of carbon (Table 1) in the pile. The



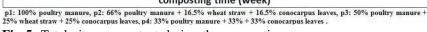


Fig. 5: Total nitrogen content during the composting process.

higher the plant residues content, the higher organic carbon. Furthermore, Kuo *et al.*, (2004) stated that C/N ratio of wheat straw ranged 100-150 and of tree leaves ranged 40-80 which are difficult to decompose leading to high residual carbon as compared with the animal residues. As Eghball *et al.*, (1997) indicates that the carbon loss from organic residues during the composting process ranges from 46 to 62%, depending on the composting method, the content of lignin in the organic residues and the composting conditions such as temperature and

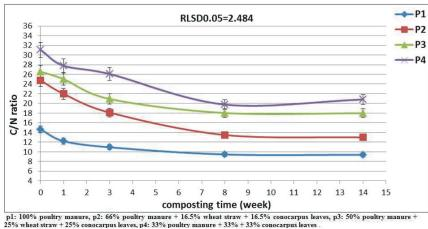
moisture. It is also observed from fig. 4 that the amount of total organic carbon at 8 and 14 weeks were not different in all piles which clearly indicates that the composting reaches a maturity stage and stability after 8 weeks of composting. This result indicated that period of 8 weeks of composting is sufficient to produce a stable compost at all piles under study based on the fact that total organ on the fact that total organic carbon is one of most important indicator for maturity and stability of compost (Onwosi *et al.*, 2017).

Total nitrogen

Total nitrogen content increased to approximately 16, 32, 10 and 11 for piles 1, 2, 3 and 4, respectively after 8 weeks of composting (Fig. 5). However, increasing composting period to 14 weeks, total nitrogen still stable at all piles, indicating that composting reached stabilization and maturation after 8 weeks of composting. The increase in total nitrogen content with time, was a result to the reduction in organic matter (Park, 2011). Yagodin, (1984) also stated that the loss of dry matter during composting leads to increase nutrient content. Pile 1 (poultry manure

> only) registered highest total nitrogen over other piles treatments at all composting periods, while pile 4 registered the lowest values of total nitrogen at all composting periods with average of 27.92, 19,66, 17.47 and 15.19 g kg⁻¹ for p1, p2, p3 and p4, respectively (Fig. 5). These results suggesting that presence of poultry manure support high nitrogen content in the pile due to the high content of poultry manure (Table 1) as well as poultry manure support good microbial growth leading to organic matter reduction (Fig. 5), consequently increase nitrogen content.

study did not cause any negative effect in term of salinity on sunflower growth (data not present).



23% wheat straw + 25% conocarpus leaves, p4: 33% poultry manure + 33% + 33% conocarpus leaves. **Fig. 6:** C/N ratio values during the composting process.

C/N Ratio

The variation in C/N ratio during composting is presented in fig. 6. All the piles gave a significant decrease with increasing composting time till 8 weeks, then stabled at period of 14 weeks indicating that all piles produced stable compost after 8 weeks of composting. Hachicha et al., (2009) revealed that the C/N ratio decreases continuously and then stabilizes without change indicating that the manure reaches the stability stage. According to Yang et al., (2015), C/N ratio decreases during composting because the rate of organic nitrogen mineralization is lower than mineralization of organic carbon, while Abu-Rayyan, (2010) attributed the decrease to the increase of nitrogen evolved during composting. Parr, (1975) however explained that the decrease in C/N ratio occurs due to loss of carbon in the form of CO₂ and immobilization of nitrogen. In the present study, the increase of total nitrogen (Fig. 5) and the decrease of total organic carbon (Fig. 4) during composting explains the continuous decrease in the C/N ratio, which indicates that the addition of nitrogen to the compost was more than the addition of carbon. This results are in confirmative with finding of Igoni et al., (2008) reported that the value of C/N is an indication that microorganisms use organic carbon 30-35 times faster than their nitrogen conversion rate.

The lowest C/N ratio was observed at pile 1, while the highest C/N ratio was observed at pile 4. The C/N ratios after 8 weeks of composting were 9.46, 13.48, 18.02 and 19.76 for piles 1, 2, 3 and 4, respectively, indicating that all piles reached the maturity after 8 weeks of composting. Awasthi *et al.*, (2014) recommended a C/N ratio less or equal to 25 is an indicates for mature compost. Igbal *et al.*, (2015) also stated that C/N ratio value below 20 is an index value of acceptable maturity, as well as ratio of 15 or less is preferable.

Conclusion

Increasing the content of poultry manure in pile showed more benefit to produce a higher quality compost. However, the amount of poultry manure did not control the time of maturity stage of piles. For all piles, composting for 8 weeks were so enough to produce a mature and stable compost. The physicochemical characteristics of pile samples during the composting period were generally in the line with expectations in literatures. The only

unexpected analysis was the variation in pH values which did not follow the typical pattern.

References

- Abu-Rayyan, A.M. (2010). Organic farming. 1st pub. Com. Amman, Jordan. (In Arabic).
- Adekiya, A.O. and T.M. Agbede (2017). Effect of methods and time of poultry manure application on soil and leaf nutrient concentrations, growth and fruit yield of tomato (*Lycopersicon esculentum* Mill). Journal of the Saudi Society of Agricultural Sciences., **16(4)**: 383-388.
- Awasthi, M.K., A.K. Pandey, J. Khan, P.S. Bundela, J.W. Wong and A. Selvam (2014). Evaluation of thermophilic fungal consortium for organic municipal solid waste composting. *Bioresource technology.*, 168: 214-221.
- Bernal, M.P., J.A. Alburquerque and R. Moral (2009). Composting of animal manures and chemical criteria for compost maturity assessment. A review. *Bioresource technology.*, **100(22)**: 5444-5453.
- Bremner, J.M. (1970). Regular Kjeldahl methods. In: A.L. Page; R.H. Miller and D.R. Keeney (1982). (eds.) *Methods of soil analysis*. Part 2, 2nd ed. ASA. Inc. inadison, Wisconsin, U.S.A.
- Burton, H. and C. Turner (2003). Manure management, second ed., Treatment Strategies for Sustainable Agriculture, Lister and Durling Printers, Flitwick, Bedford, UK.
- Chabelier, P.F., D.V.V. Kerchove and H.S. Macary (2006). Guide to Organic Fertilization at the Meeting (p. 51). CIRAD, *Chamber of Agriculture of Reunion.*
- Chang, E.H., C.H. Wang, C.L. Chen and R.S. Chung (2014). Effects of long-term treatments of different organic fertilizers complemented with chemical N fertilizer on the chemical and biological properties of soils. *Soil science and plant nutrition.*, **60(4)**: 499-511.
- Chen, P.C., M.C. Chiu and H. Ma (2016). Measuring the reduction limit of repeated recycling a case study of the paper flow system. *J. Clean. Prod.*, **132**: 98-107.
- Chowdhury, A.K.M.M.B., F. Konstantinou, A. Damati, C.S. Akratos, D. Vlastos, A.G. Tekerlekopoulou and D.V.

Vayenas (2015). Is physicochemical evaluation enough to characterize olive mill waste compost as soil amendment? The case of genotoxicity and cytotoxicity evaluation. *Journal of Cleaner Production.*, **93**: 94-102.

- Duncan, I.J. (2005). Science-based assessment of animal welfare: farm animals. *Revue scientifique et technique-Office international des epizooties.*, **24(2):** 483.
- Eghball, B., J.F. Power and J.E. Gilley *et al.*, (1997). Nutrient, Carbon and Mass loss of beef cattle feedlot manure during composting. *J. Environ. Qual.*, **26**: 189-193.
- Epstein, E. (1997). The Science of Composting. *Technomic Publishing Co. Inc.*, Basel, Switzerland.
- Fornes, F., D. Mendoza-Hernández, R. García-de-la-Fuente, M. Abad and R.M. Belda (2012). Composting versus vermicomposting: a comparative study of organic matter evolution through straight and combined processes. *Bioresource Technology.*, **118**: 296-305.
- Gao, M.C., B. Li, A. Yu, F.Y. Liang, L.J. Yang and Y.X. Sun (2010). The effect of aeration rate on forced-aeration composting of chicken manure and sawdust. *Bioresour*. *Technol.*, **101 (6):** 1899-1903.
- Hachicha, S., F. Sellami, J. Cegarra, R. Hachicha, N. Drira, K. Medhioub and E. Ammar (2009). Biological activity during co-composting of sludge issued from the OMW evaporation ponds with poultry manured Physico-chemical characterization of the processed organic matter. J. Hazard. Mater., 162, 402-409.
- Haefele, S.M., K.N. Saito, K.M. Diaye, F. Mussgnug, A. Nelson and M.C. Wopereis (2013). 20 Increasing Rice Productivity through Improved Nutrient Use in Africa. *Realizing Africa's rice promise.*, 250.
- Hong, J.H., K.J. Park, B.T. Chun and S.C. Hong (1999). Animal Waste Recycling. (In: Korean) The Dongwha Publishing Co. Inc., Seoul, Korea.
- Huang, G.F., J.W.C. Wong, Q.T. Wu and B.B. Nagar (2004). Effect of C/N on composting of pig manure with sawdust. *Waste Manage.*, 24: 805-813.
- Igoni, H.A., M.J. Ayotamuno, C.L. Eze, S.O.T. Ogaji and S.D. Probert (2008). Design of anaerobic digesters for producing biogas from municipal solid-waste. *Appl. Energy.*, 85 (6): 430-438.
- Iqbal, M.K., A. Nadeem, F. Sherazi and R.A. Khan (2015). Optimization of process pa-rameters for kitchen waste composting by response surface methodology. *Int. J. Environ. Sci. Technol.*, **12** (5): 1759-1768.
- Islam, M., S. Islam, A. Akter, M. Rahman and D. Nandwani (2017). Effect of organic and inorganic fertilizers on soil properties and the growth, yield and quality of tomato in Mymensingh, Bangladesh. *Agriculture.*, 7(3): 18.
- Kasongo, L.M.E., M.T. Mwamba, M.P. Tshipoya, M.J. Mukalay,
 S.Y. Useni, K.M. Mazinga and K.L. Nyembo (2013).
 Response of soybean (*Glycine max* L. (Merril) culture to the contribution of green biomass of Tithonia diversifolia

(Hemsley) A. Gray as an organic fertilizer on a Ferralsol in Lubumbashi, *DR Congo Journal of Applied Biosciences.*, **63** (1): 4727-4735.

- Keeling, A.A., I.K. Paton and J.A.J. Mullet (1994). Germination and growth of plants in media containing unstable refuse derived compost. *Soil. Biol. Biochem.*, 26: 767-772.
- Kelleher, B.P., J.J. Leahy, A.M. Henihan, T.F. O'dwyer, D. Sutton and M.J. Leahy (2002). "Advances in poultry litter disposal technology–a review." *Bioresource Technology.*, 83 (1): 27-36.
- Kulikowska, D. (2016). Kinetics of organic matter removal and humification progress during sewage sludge composting. *Waste Manage.*, **49:** 196-203.
- Kuo, S., M.E. Ortiz-Escobar, N.V. Hue, R.L. Hummel and S.G. Pandalai (2004). Composting and compost utilization for agronomic and container crops. *Recent Res. Dev. Environ. Biol.*, 1: 451-513.
- Larney, F.J. and A. Hao (2007). A review of composting as a management alternative for beef cattle feedlot manure in southern Alberta, Canada. *Bioresour. Technol.*, 98: 3221-3227.
- Lazcano, C., G. omez-Brand on, M., Domínguez, J. (2008). Comparison of the effectiveness of composting and vermicomposting for the biological stabilization of cattle manure. *Chemosphere.*, **72**: 1013-1019.
- Lee, C.H., S.S. Kang, K.Y. Jung and P.J. Kim (2013). Effect of long term fertilization on microbial biomass, enzyme activities and community structure in rice paddy soil. *Korean Journal of Soil Science and Fertilizer.*, 46(6): 487-493.
- Liu, Z., Q. Rong, W. Zhou and G. Liang (2017). Effects of inorganic and organic amendment on soil chemical properties, enzyme activities, microbial community and soil quality in yellow clayey soil. *PloS one.*, **12(3)**: *journal. pone.*,0172767.
- Mathur, S.P., G. Owen, H. Dinel and M. Schnitzer (1993). Determination of compost maturity. I. Literature Review. *Academic Publishers.*, 65-85.
- Onwosi, C.O., V.C. Igbokwe, J.N. Odimba, I.E. Eke, M.O. Nwankwoala, I.N. Iroh and L.I. Ezeogu (2017). Composting technology in waste stabilization: on the methods, challenges and future prospects. *Journal of Environmental Management.*, **190**: 140-157.
- Page, A.L., R.H. Miller and D.R. Keeney (1982). Methods of soil analysis. Part (2) 2nd Agronomy 9.
- Park, K. (2011). Composting of food waste and mixed poultry manure inoculated with effective microorganisms. *Engineering in Agriculture, Environment and Food.*, 4(4): 106-111.
- Parr, J.F. (1975). Chemical and biological considerations for land application of agricultural and municipal wastes. In : FAO. Organic materials as fertilizers. Rome. Italy.
- Petric, I., A. Sestan and I. Sestan (2009). Influence of wheat

straw addition on composting of poultry manure. *Process* Safety and Environmental Protection., **78:** 206-212.

- Rich, N. and A. Bharti (2015). Assessment of different types of in-vessel composters and its effect on stabilization of MSW compost. *Int. Res. J. Eng. Technol.*, 2 (3): 1-6.
- Schlegelmilch, M., J. Streese, W. Biedermann, T. Herold and R. Stegmann (2005). Odor control at bio waste composting facilities. *Waste Management.*, 25(9): 917-927.
- Silva, M.E. and I. Brás (2016). Co-Composting of Poultry Manure with Different Organic Amendments. *World Academy of Sci., Eng. and Tech. Int. J. of Env. and Eco. Eng.*, **10** (8).
- Stanchev, L., F. Velchev, S. Garbanov, E. Matev and Z. Tanev (1990). Agro-chemistry. 1st ed. Sofia, Bulgare. (In Arabic).
- Tiquia, S.M. and N.F.Y. Tam (1998). Composting of spent pig litter in turned and forced-aerated piles. *Bioresour*. *Technol.*, **99:** 329-337.

- Turan, N.G. (2008). The effects of natural zeolite on salinity level of poultry litter compost. *Bioresour. Technol.*, 99: 2097-2101.
- Yagodin, B.A. (1984). *Agricultural chemistry*. Part 2. Mir pub. Moscow.
- Yang, F., G. Li, H. Shi and Y. Wang (2015). Effects of phosphogypsum and superphosphate on compost maturity and gaseous emissions during kitchen waste composting. *Waste Management.*, 36: 70-76.
- Zhang, H., C. Li, G. Li, B. Zang and Q. Yang (2012). Effect of spent air reusing (SAR) on maturity and greenhouse gas emissions during municipal solid waste (MSW) composting-with different pile height. *Procedia Environmental Sciences.*, 16: 59-69.
- Zhang, L. and X. Sun (2014). Changes in physical, chemical and microbiological properties during the two-stage cocomposting of green waste with spent mushroom compost and biochar. *Bioresource technology.*, **171**: 274-284.